MDAnderson Cancer Center Survivorship — Testicular Cancer: Germ Cell Disclaimer: This algorithm has been devolved to the content of the con

Disclaimer: This algorithm has been developed for MD Anderson using a multidisciplinary approach considering circumstances particular to MD Anderson's specific patient population, services and structure, and clinical information. This is not intended to replace the independent medical or professional judgment of physicians or other health care providers in the context of individual clinical circumstances to determine a patient's care.

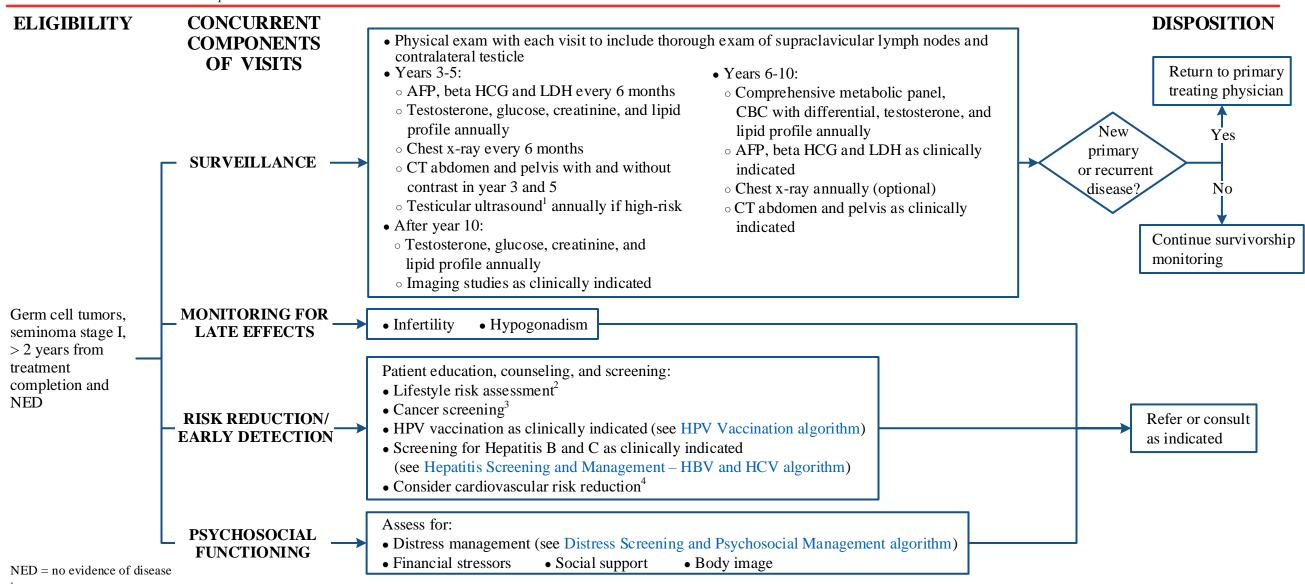
TABLE OF CONTENTS

| Germ Cell Seminoma Stage I Surveillance | Page 2 |
|--|-----------|
| Germ Cell Seminoma Stage I – Post Adjuvant Chemotherapy or Radiation Therapy | Page 3 |
| Germ Cell Non-Seminoma Stage I Surveillance | Page 4 |
| Germ Cell Non-Seminoma Stage I – Post-RPLND and/or Adjuvant Chemotherapy | Page 5 |
| Germ Cell – All types, Stages II-IIIC | Page 6 |
| Suggested Readings | Pages 7-8 |
| Development Credits | Page 9 |

RPLND = retroperitoneal lymph node dissection



Survivorship – Testicular Cancer: Germ Cell Seminoma Stage I Surveillance



Annual ultrasound of contralateral testicle if one of the following present: diagnosis of seminoma and < 30 years old when diagnosed or testicular maldescent or infertility

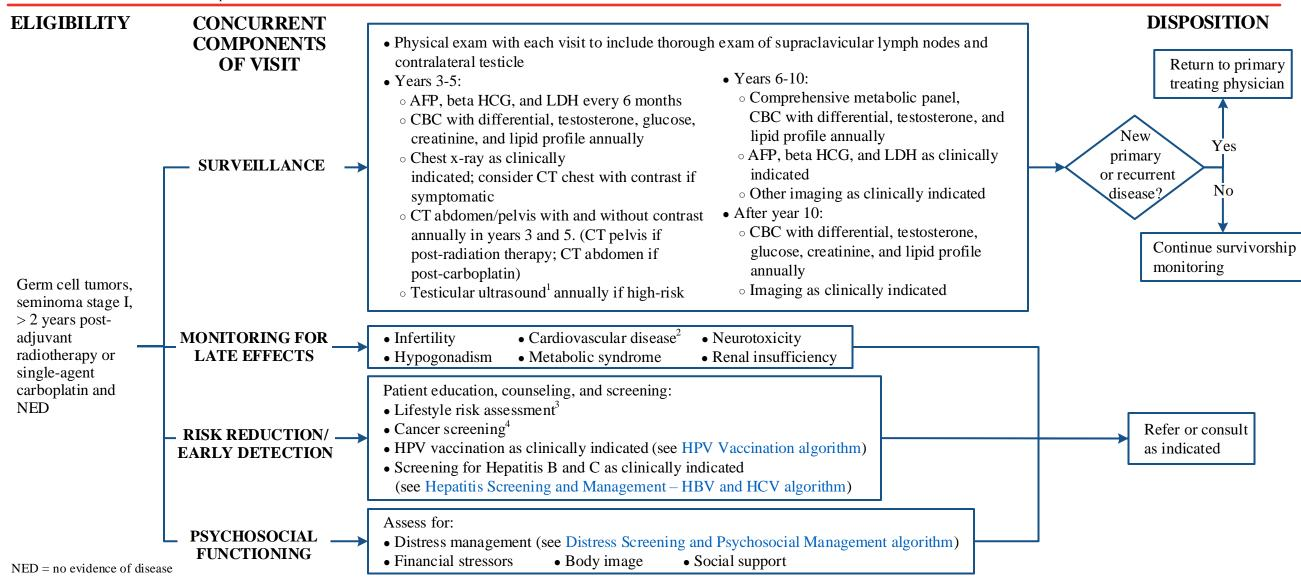
²See Physical Activity, Nutrition, and Tobacco Cessation algorithms; ongoing reassessment of lifestyle risks should be a part of routine clinical practice

³ Includes colorectal, liver, lung, pancreatic, prostate, and skin cancer screening

⁴Consider use of Vanderbilt's ABCDE's approach to cardiovascular health

Survivorship — Testicular Cancer: Germ Cell Seminoma Stage I Post Adjuvant Chemotherapy or Radiation Therapy

Page 3 of 9



Annual ultrasound of contralateral testicle if one of the following is present: diagnosis of seminoma and < 30 years old when diagnosed or testicular maldescent, or infertility

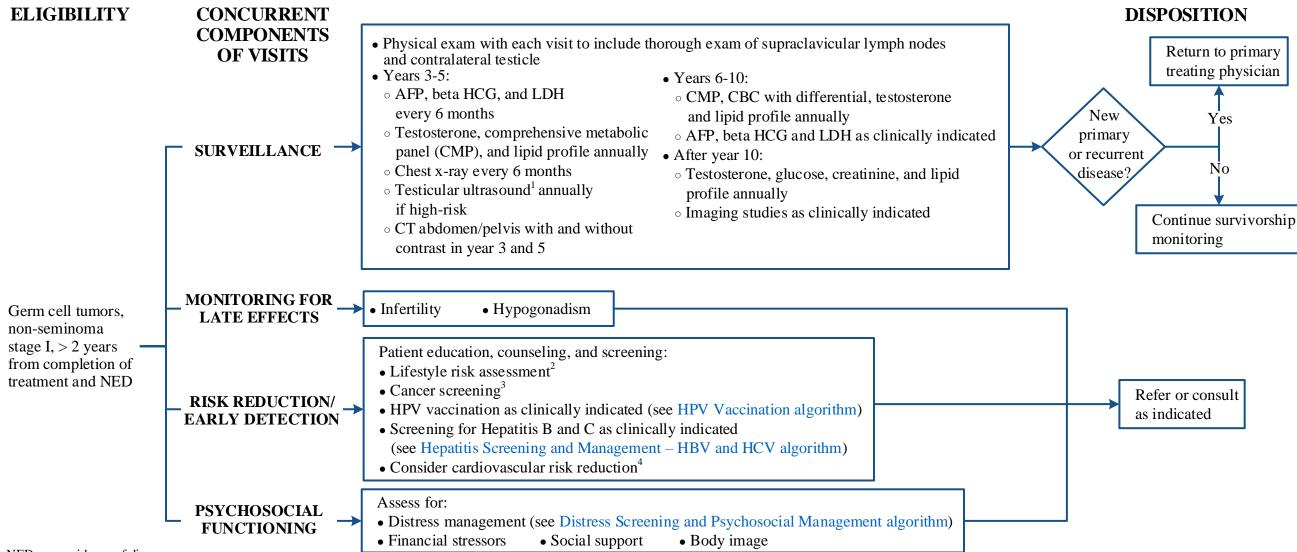
²Consider use of Vanderbilt's ABCDE's approach to cardiovascular health

³ See Physical Activity, Nutrition, and Tobacco Cessation algorithms; ongoing reassessment of lifestyle risks should be a part of routine clinical practice

⁴Includes colorectal, liver, lung, pancreatic, prostate, and skin cancer screening

Survivorship – Testicular Cancer: Germ Cell Non-Seminoma Stage I Surveillance

Disclaimer: This algorithm has been developed for MD Anderson using a multidisciplinary approach considering circumstances particular to MD Anderson's specific patient population, services and structure, and clinical information. This is not intended to replace the independent medical or professional judgment of physicians or other health care providers in the context of individual clinical circumstances to determine a patient's care.



NED = no evidence of disease

Approved by the Executive Committee of the Medical Staff on 06/16/2020

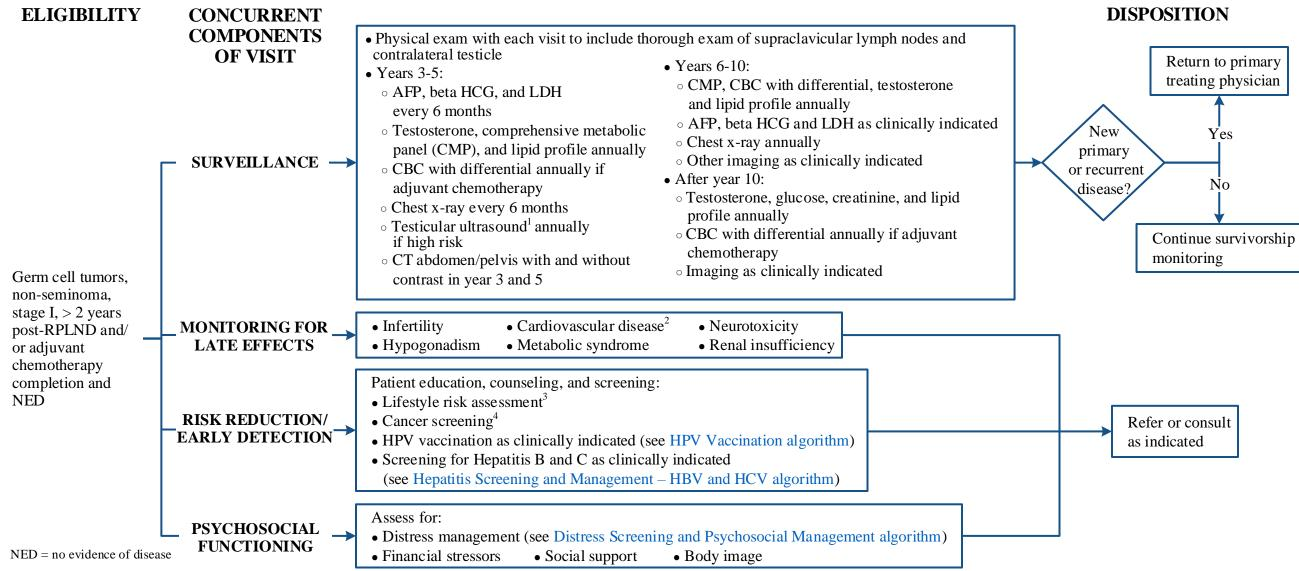
Annual ultrasound of contralateral testicle if one of the following present: diagnosis of seminoma and < 30 years old when diagnosed or testicular maldescent or infertility

² See Physical Activity, Nutrition, and Tobacco Cessation algorithms; ongoing reassessment of lifestyle risks should be a part of routine clinical practice

³ Includes colorectal, liver, lung, pancreatic, prostate, and skin cancer screening

Survivorship — Testicular Cancer: Germ Cell Non-Seminoma Stage I Post-RPLND and/or Adjuvant Chemotherapy

Page 5 of 9



Annual ultrasound of contralateral testicle if one of the following is present: diagnosis of seminoma and less than 30 years old when diagnosed or testicular maldescent, or infertility

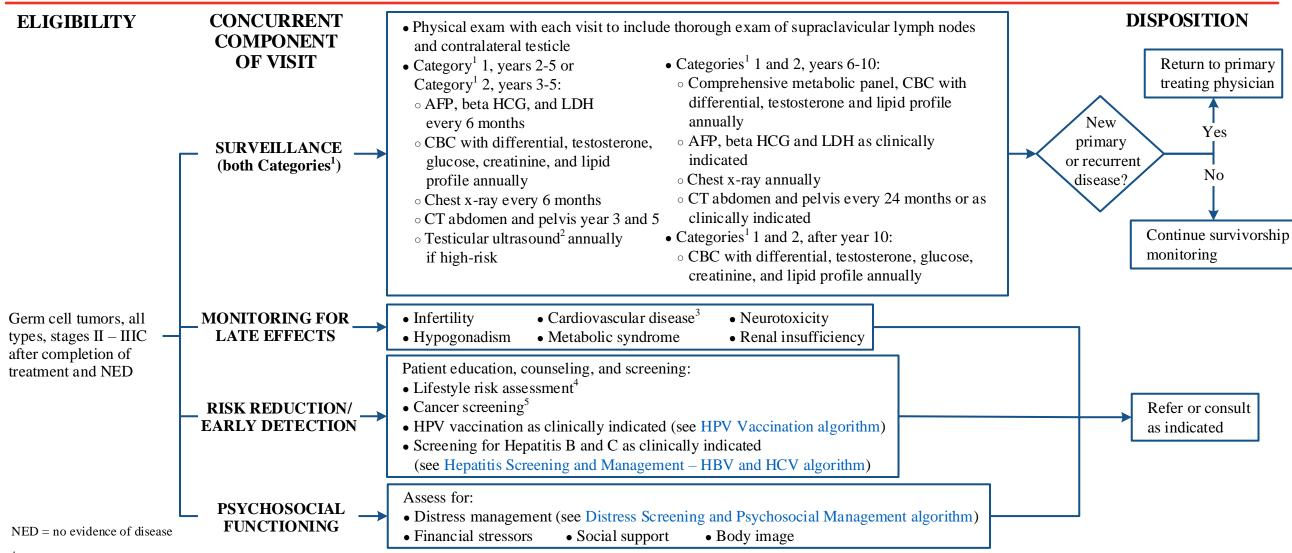
²Consider use of Vanderbilt's ABCDE's approach to cardiovascular health

³ See Physical Activity, Nutrition, and Tobacco Cessation algorithms; ongoing reassessment of lifestyle risks should be a part of routine clinical practice

⁴ Includes colorectal, liver, lung, pancreatic, prostate, and skin cancer screening

Survivorship – Testicular Cancer: Germ Cell All types, Stages II-IIIC

Page 6 of 9



¹Category 1: germ cell tumors all types, stages II – IIIA; no evidence of disease at 2 years

Category 2: germ cell tumors all types, stages IIIB and IIIC; no evidence of disease at 3 years

Annual ultrasound of contralateral testicle if one of the following is present: diagnosis of seminoma and < 30 years old when diagnosed or testicular maldescent, or infertility

³Consider use of Vanderbilt's ABCDE's approach to cardiovascular health

⁴See Physical Activity, Nutrition, and Tobacco Cessation algorithms; ongoing reassessment of lifestyle risks should be a part of routine clinical practice

⁵ Includes colorectal, liver, lung, pancreatic, prostate, and skin cancer screening

Survivorship – Testicular Cancer: Germ Cell

Page 7 of 9

Disclaimer: This algorithm has been developed for MD Anderson using a multidisciplinary approach considering circumstances particular to MD Anderson's specific patient population, services and structure, and clinical information. This is not intended to replace the independent medical or professional judgment of physicians or other health care providers in the context of individual clinical circumstances to determine a patient's care.

SUGGESTED READINGS

- Albers, P., Albrecht, W., Algaba, F., Bokemeyer, C., Cohn-Cedermark, G., Horwich, A., ... Pizzocaro, G. (2005). Guidelines on testicular cancer. European Urology, 48(6), 885-894.
- Amis, E. S., Butler, P. F., Applegate, K. E., Birnbaum, S. B., Brateman, L. F., Hevezi, J. M., ... Strauss, K. J. (2007). American College of Radiology white paper on radiation dose in medicine. *Journal of the American College of Radiology*, 4(5), 272-284.
- Brenner, D. J., & Hall, E. J. (2007). Computed tomography an increasing source of radiation exposure. New England Journal of Medicine, 357(22), 2277-2284.
- Centers for Disease Control and Prevention. (2018, March 5). *Recommended immunization schedule for adults aged 19 years or older, United States 2018*. Retrieved from https://www.cdc.gov/vaccines/schedules/hcp/imz/adult.html
- Detti, B., Livi, L., Scoccianti, S., Meattini, I., Gacci, M., Lapini, A., & Biti, G. (2007). Late relapse in testicular germ cell tumors. *Tumori*, 93(5), 428-431.
- Efstathiou, E., & Logothetis, C. J. (2006). Review of late complications of treatment and late relapse in testicular cancer. Journal of the National Comprehensive Cancer Network, 4(10), 1059-1070.
- Fosså, S. D., Chen, J., Schonfeld, S. J., McGlynn, K. A., McMaster, M. L., Gail, M. H., & Travis, L. B. (2006). Risk of contralateral testicular cancer: a population-based study of 29515 US Men. *The Journal of Urology*, 175(3), 960-961.
- Fosså, S. D., Gilbert, E., Dores, G. M., Chen, J., McGlynn, K. A., Schonfeld, S., ... Joensuu, H. (2007). Noncancer causes of death in survivors of testicular cancer. *Journal of the National Cancer Institute*, 99(7), 533-544.
- George, D. W., Foster, R. S., Hromas, R. A., Robertson, K. A., Vance, G. H., Ulbright, T. M., ... Thurston, V. C. (2003). Update on late relapse of germ cell tumor: A clinical and molecular analysis. *Journal of Clinical Oncology*, 21(1), 113-122.
- Gospodarowicz, M. (2008). Testicular cancer patients: Considerations in long-term follow-up. Hematology/Oncology Clinics of North America, 22(2), 245-255.
- Kondagunta, G. V., Sheinfeld, J., & Motzer, R. J. (2003, June). Recommendations of follow-up after treatment of germ cell tumors. In Seminars in Oncology 30(3), 382-389. WB Saunders.
- Krege, S., Beyer, J., Souchon, R., Albers, P., Albrecht, W., Algaba, F., ... Classen, J. (2008). European consensus conference on diagnosis and treatment of germ cell cancer. A report of the second meeting of the European Germ Cell Cancer Consensus group (EGCCCG): part I. *European Urology*, 53(3), 478-496.
- Krege, S., Beyer, J., Souchon, R., Albers, P., Albrecht, W., Algaba, F., ... Classen, J. (2008). European consensus conference on diagnosis and treatment of germ cell cancer. A report of the second meeting of the European Germ Cell Cancer Consensus group (EGCCCG): part II. *European Urology*, 53(3), 497-513.
- Martin, J. M., Panzarella, T., Zwahlen, D. R., Chung, P., & Warde, P. (2007). Evidence-based guidelines for following stage 1 seminoma. Cancer, 109(11), 2248-2256.

Continued on next page

Survivorship – Testicular Cancer: Germ Cell

Page 8 of 9

Disclaimer: This algorithm has been developed for MD Anderson using a multidisciplinary approach considering circumstances particular to MD Anderson's specific patient population, services and structure, and clinical information. This is not intended to replace the independent medical or professional judgment of physicians or other health care providers in the context of individual clinical circumstances to determine a patient's care.

SUGGESTED READINGS - continued

- National Comprehensive Cancer Network. (2019) Testicular Cancer (NCCN Guideline Version 1.2020). Retrieved from https://www.nccn.org/professionals/physician_gls/pdf/testicular.pdf.
- Oh, J. H., Baum, D. D., Pham, S., Cox, M., Nguyen, S. T., Ensor, J., & Chen, I. (2007). Long-term complications of platinum-based chemotherapy in testicular cancer survivors. *Medical Oncology*, 24(2), 175-181.
- Oldenburg, J., Alfsen, G. C., Waehre, H., & Fosså, S. D. (2006). Late recurrences of germ cell malignancies: A population-based experience over three decades. *British Journal of Cancer*, 94(6), 820-827.
- Oldenburg, J., Martin, J. M., & Fosså, S. D. (2006). Late relapses of germ cell malignancies: Incidence, management, and prognosis. *Journal of Clinical Oncology*, 24(35), 5503-5511.
- Oliver, R. T. D., Mason, M. D., Mead, G. M., von der Maase, H., Rustin, G. J. S., Joffe, J. K., ... Kirk, S. J. (2005). Radiotherapy versus single-dose carboplatin in adjuvant treatment of stage I seminoma: A randomised trial. *The Lancet*, 366(9482), 293-300.
- Rustin, G. J., Mead, G. M., Stenning, S. P., Vasey, P. A., Aass, N., Huddart, R. A., ... Kirk, S. J. (2007). Randomized trial of two or five computed tomography scans in the surveillance of patients with stage I nonseminomatous germ cell tumors of the testis: Medical Research Council Trial TE08, ISRCTN56475197 the National Cancer Research Institute Testis Cancer Clinical Studies Group. *Journal of Clinical Oncology*, 25(11), 1310-1315.
- Shahidi, M., Norman, A. R., Dearnaley, D. P., Nicholls, J., Horwich, A., & Huddart, R. A. (2002). Late recurrence in 1263 men with testicular germ cell tumors. Cancer, 95(3), 520-530.
- Sohaib, S. A., & Husband, J. (2007). Surveillance in testicular cancer: Who, when, what and how?. Cancer Imaging, 7(1), 145-147.
- Van As, N. J., Gilbert, D. C., Money-Kyrle, J., Bloomfield, D., Beesley, S., Dearnaley, D. P., ... Huddart, R. A. (2008). Evidence-based pragmatic guidelines for the follow-up of testicular cancer: Optimising the detection of relapse. *British Journal of Cancer*, 98(12), 1894-1902.
- van den Belt-Dusebout, A. W., de Wit, R., Gietema, J. A., Horenblas, S., Louwman, M. W., Ribot, J. G., ... van Leeuwen, F. E. (2007). Treatment-specific risks of second malignancies and cardiovascular disease in 5-year survivors of testicular cancer. *Journal of Clinical Oncology*, 25(28), 4370-4378.
- Vanderbilt Cardio-Oncology Program. (2017). Know Your ABCDE's. Retrieved from http://www.cardioonc.org/2017/08/29/know-your-abcs/
- Vaughn, D. J., Gignac, G. A., & Meadows, A. T. (2002). Long-term medical care of testicular cancer survivors. Annals of Internal Medicine, 136(6), 463-470.
- Vaughn, D. J., Palmer, S. C., Carver, J. R., Jacobs, L. A., & Mohler, E. R. (2008). Cardiovascular risk in long-term survivors of testicular cancer. Cancer, 112(9), 1949-1953.
- Wolf, A., Wender, R. C., Etzioni, R. B., Thompson, I. M., D'Amico, A. V., Volk, R. J., ... DeSantis, C. (2010). American Cancer Society guideline for the early detection of prostate cancer: Update 2010. *CA: A Cancer Journal for Clinicians*, 60(2), 70-98.



Survivorship – Testicular Cancer: Germ Cell

Page 9 of 9

Disclaimer: This algorithm has been developed for MD Anderson using a multidisciplinary approach considering circumstances particular to MD Anderson's specific patient population, services and structure, and clinical information. This is not intended to replace the independent medical or professional judgment of physicians or other health care providers in the context of individual clinical circumstances to determine a patient's care.

DEVELOPMENT CREDITS

This survivorship algorithm is based on majority expert opinion of the Genitourinary Survivorship work group at The University of Texas MD Anderson Cancer Center. It was developed using a multidisciplinary approach that included input from the following:

Olga N. Fleckenstein

Katherine Gilmore (Cancer Survivorship)

William Graber, MD (Urology)

Deborah A. Kuban, MD (Radiation Oncology)

William E. Osai, RN, APN, FNP (Genitourinary Medical Oncology)

Mary Lou Warren, DNP, APRN, CNS-CC

Clinical Effectiveness Development Team